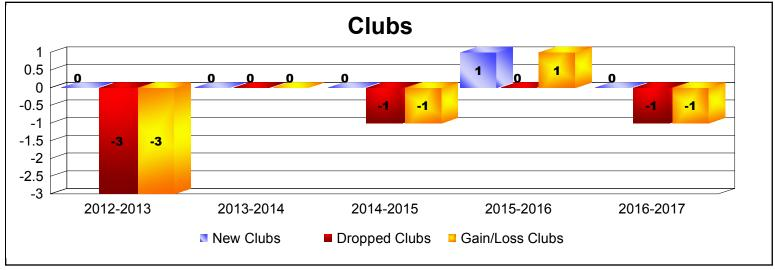
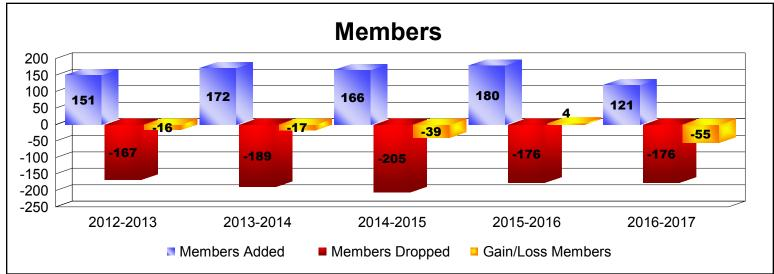
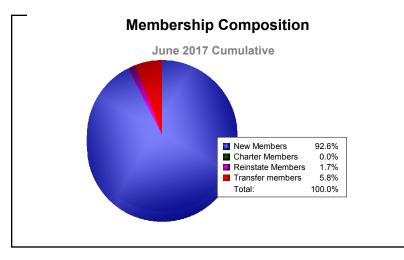
District 24 D

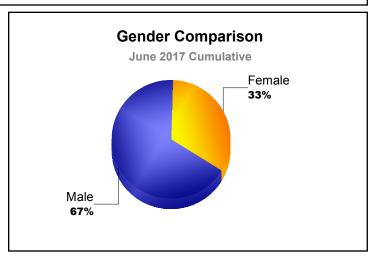
As of June 2017 Cumulative

Year	New Clubs	Dropped Clubs	Gain/ Loss Clubs	New Members	Charter Members	Reinstate Members	Transfer Members	Total Member Added	Total Members Dropped	Gain/ Loss Members
2012-2013	0	-3	-3	129	0	8	14	151	-167	-16
2013-2014	0	0	0	142	9	0	21	172	-189	-17
2014-2015	0	-1	-1	139	4	5	18	166	-205	-39
2015-2016	1	0	1	139	26	3	12	180	-176	4
2016-2017	0	-1	-1	112	0	2	7	121	-176	-55
Average	0	-1	-1	132	8	4	14	158	-183	-25









MBR0065 Page 1 of 1 7/21/2017 12:48:40PM